

77 Grove

۲

University of Richmond to Main & Laurel

WEEKDAY WESTBOUND

Main & Laurel to University of Richmond

| S. | 0.5 | 4 | |
|-------------------------|-------------|------------|--------------------|
| University of Manual of | Grove & | Poblison & | Noin & Louied & |
| D | —C — | B | |
| | | | |
| 6:20 | 6:32 | 6:41 | 6:56 |
| 7:05 | 7:17 | 7:26 | 7:41 |
| 7:50 | 8:02 | 8:11 | 8:26 |
| 8:35 | 8:47 | 8:56 | 9:11 |
| 9:20 | 9:32 | 9:41 | 9:56 |
| 10:05 | 10:17 | 10:26 | 10:41 |
| 10:50 | 11:02 | 11:11 | 11:26 |
| 11:35 | 11:47 | 11:56 | 12:11 |
| 12:20 | 12:32 | 12:41 | 12:56 |
| 1:05 | 1:17 | 1:26 | 1:41 |
| 1:50 | 2:02 | 2:11 | 2:26 |
| 2:35 | 2:47 | 2:56 | 3:11 |
| 3:20 | 3:32 | 3:41 | 3:56 |
| 4:05 | 4:17 | 4:26 | 4:4 |
| 4:50 | 5:02 | 5:11 | 5:26 |
| 5:35 | 5:47 | 5:56 | 6:1 |
| 6:20 | 6:32 | 6:41 | 6:56 |

| Moin & | Robinson & | Gove de Marine de | Riniesity of |
|----------|-------------|-------------------|--------------|
| A | —B — | | —D |
| 5:40 | 5:48 | 5:54 | 6:07 |
| 6:25 | 6:34 | 6:41 | 6:55 |
| 7:10 | 7:19 | 7:26 | 7:40 |
| 7:55 | 8:04 | 8:11 | 8:25 |
| 8:40 | 8:49 | 8:56 | 9:10 |
| 9:25 | 9:34 | 9:41 | 9:55 |
| 10:10 | 10:19 | 10:26 | 10:40 |
| 10:55 | 11:04 | 11:11 | 11:25 |
| 11:40 | 11:49 | 11:56 | 12:10 |
| 12:25 | 12:34 | 12:41 | 12:55 |
| 1:10 | 1:19 | 1:26 | 1:40 |
| 1:55 | 2:04 | 2:11 | 2:25 |
| 2:40 | 2:49 | 2:56 | 3:10 |
| 3:25 | 3:34 | 3:41 | 3:55 |
| 4:10 | 4:19 | 4:26 | 4:40 |
| 4:55 | 5:04 | 5:11 | 5:25 |
| 5:40 | 5:49 | 5:56 | 6:10 |

AM PM

۲

HOW TO READ ROUTE SCHEDULES

- 1) Find the schedule for the day and direction you wish to travel.
- (2) Timepoints in the schedule match locations on the map. Find timepoints near the start and end of your trip; your nearest bus stop may be between timepoints.
- (3) Read down the columns to see when trips serve each timepoint.
- (4) **BOLD** numerals indicate **PM** times.

Times shown are approximate. Traffic and weather may cause actual times to vary. Please allow ample time to complete your trip.

FARE INFORMATION

No fare payment required to ride until further notice. For more information, visit **ridegrtc.com**

Information is subject to change.

AM

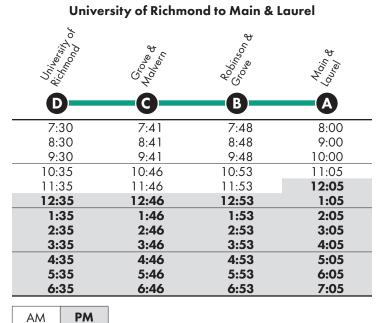
PM

۲

Grove

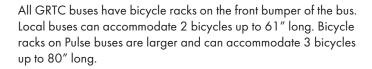
| | SATURDAY E | ASTBOUND | |
|------------------------|-------------------|-----------------|--------------------|
| | rsity of Richmo | ond to Main & L | aurel |
| University Richmond | \$ | ٥٩ | સ |
| Cnive Richmo | Crove & Move & | Cobinson & | Main & Lourer & |
| D | G | B | — A |
| 7:30 | 7:41 | 7:48 | 8:00 |
| 8:30 | 8:41 | 8:48 | 9:00 |
| 9:30 | 9:41 | 9:48 | 10:00 |
| 10:35 | 10:46 | 10:53 | 11:05 |
| 11:35 | 11:46 | 11:53 | 12:05 |
| 12:35 | 12:46 | 12:53 | 1:05 |
| 1:35 | 1:46 | 1:53 | 2:05 |
| 2:35 | 2:46 | 2:53 | 3:05 |
| 3:35 | 3:46 | 3:53 | 4:05 |
| 4:35 | 4:46 | 4:53 | 5:05 |
| 5:35 | 5:46 | 5:53 | 6:05 |
| 6:35 | 6:46 | 6:53 | 7:05 |

SUNDAY EASTBOUND



۲

CONNECTING WITH BICYCLES



- Wait for the bus to come to a complete stop before installing your bicycle.
- There are directional arrows on the bicycle rack itself showing where to place the front and back tire.
- If the rack is in the upright position, squeeze the lever in the center to release and unfold it.
- Lift the security bar over the front tire of your bicycle to hold it in place.
- When exiting, inform your bus operator that you need to remove your bicycle from the front of the bus.
- If no other bicycles are being stored, remember to fold the rack back into the upright position making sure it locks into place.

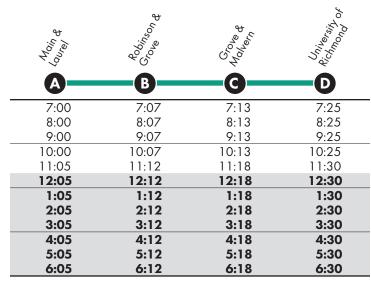
Please Note

| Main & | Posinson & | Moles d | University of Mondy of |
|----------|------------|-----------|------------------------|
| A | B | -C | |
| 7:00 | 7:07 | 7:13 | 7:25 |
| 8:00 | 8:07 | 8:13 | 8:25 |
| 9:00 | 9:07 | 9:13 | 9:25 |
| 10:00 | 10:07 | 10:13 | 10:25 |
| 11:05 | 11:12 | 11:18 | 11:30 |
| 12:05 | 12:12 | 12:18 | 12:30 |
| 1:05 | 1:12 | 1:18 | 1:30 |
| 2:05 | 2:12 | 2:18 | 2:30 |
| 3:05 | 3:12 | 3:18 | 3:30 |
| 4:05 | 4:12 | 4:18 | 4:30 |
| 5:05 | 5:12 | 5:18 | 5:30 |
| 6:05 | 6:12 | 6:18 | 6:30 |

SATURDAY WESTBOUND Main & Laurel to University of Richmond

SUNDAY WESTBOUND





PM AM



Riding the Pulse

(1)**Plan your trip**

There are 26 station platforms with connections to local and express routes. Transfers are available where routes meet the Pulse line on Broad and Main Streets between Willow Lawn and Rocketts Landing. Visit ridegrtc.com for detailed route information using Trip Planner. Connecting bus information is posted at each Pulse station. Call customer service at (804) 358.4782 for help planning your route or use supported apps such as Transit App, Google Transit™, or Apple Maps.

(2) Wait for the bus

Real-time arrival information is available at the center of the platform. When the bus arrives, step back to allow passengers to exit before boarding. Pulse buses feature level boarding at the front door for wheelchair and mobility device users.

(3) Enjoy your ride

Pulse buses stop at all platforms, so there is no need to signal the operator. Station names are announced on board as you approach each stop. When exiting median stations, cross the street only at designated crosswalks.











Ø∕C

HOLIDAY SERVICE SCHEDULE

۲

Martin Luther King Jr. Day Independence Day New Year's Day Presidents' Day Memorial Day Juneteenth

Labor Day Indigenous Peoples' Day Thanksgiving Day Christmas Day Veterans Day

Actual holiday schedule will occur pending state and local government notification.

GRTC CONTACT INFORMATION

| Customer Service Center(804) 358.GRTC (4782) Monday through Friday | |
|---|---|
| Lost & Found(804) 358.3871 | |
| RideFinders | _ |
| CARE Specialized Transportation (804) 782.2273 | |
| GRTC Headquarters 301 E. Belt Boulevard, Richmond, VA 23224 | |

PLEASE RECYCLE

RideFinders, A Division of GRTC

The Ironfronts Building, 1013 E. Main Street Richmond, VA 23219